Colonial

First Quarter Results 2020

May 2020





By attending this presentation and receiving this document, you are agreeing to be bound by the following limitations. Any failure to comply with these restrictions may constitute a violation of applicable securities laws and/or may result in civil, administrative or criminal liabilities.

This document is strictly confidential and is being furnished to you solely for your information. It may not be reproduced, or redistributed to any other person, and it may not be published, in whole or in part, for any purpose.

The information contained in this presentation ("Presentation") has been prepared by Inmobiliaria Colonial, SOCIMI S.A. (the "Company") and has not been independently verified and will not be updated. No representation, warranty or undertaking, express or implied, is made as to, and no reliance should be placed on, the fairness, accuracy, completeness or correctness of the information or opinions contained herein and nothing in this Presentation is, or shall be relied upon as, a promise or representation. None of the Company nor any of its employees, officers, directors, advisers, representatives, agents or affiliates shall have any liability whatsoever (in negligence or otherwise, whether direct or indirect, in contract, tort or otherwise) for any loss howsoever arising from any use of this Presentation or its contents or otherwise arising in connection with this Presentation.

This Presentation is for information purposes only and is incomplete without reference to, and should be viewed solely in conjunction with, the oral briefing provided by the Company and the Company's publicly available information. The information and opinions in this presentation are provided as at the date hereof and subject to change without notice. It is not the intention to provide, and you may not rely on these materials as providing, a complete or comprehensive analysis of the Company's financial or trading position or prospects.

This Presentation does not constitute investment, legal, accounting, regulatory, taxation or other advice and does not take into account your investment objectives or legal, accounting, regulatory, taxation or financial situation or particular needs. You are solely responsible for forming your own opinions and conclusions on such matters and for making your own independent assessment of the Company. You are solely responsible for seeking independent professional advice in relation to the Company. No responsibility or liability is accepted by any person for any of the information or for any action taken by you or any of your officers, employees, agents or associates on the basis of such information.

This Presentation contains financial information regarding the businesses and assets of the Company. Such financial information may not have been audited, reviewed or verified by any independent accounting firm. The inclusion of such financial information in this Presentation or any related presentation should not be regarded as a representation or warranty by the Company, its affiliates, advisors or representatives or any other person as to the accuracy or completeness of such information's portrayal of the financial condition or results of operations by the Company and should not be relied upon when making an investment decision. Certain financial and statistical information in this document has been subject to rounding off adjustments. Accordingly, the sum of certain data may not conform to the expressed total.

Certain statements in this Presentation are forward-looking. By their nature, forward-looking statements involve a number of risks, uncertainties and assumptions which could cause actual results or events to differ materially from those expressed or implied by the forward-looking statements. These include, among other factors, changing economic, business or other market conditions, changing political conditions and the prospects for growth anticipated by the Company's management. These and other factors could adversely affect the outcome and financial effects of the plans and events described herein. Forward-looking statements contained in this Presentation and based upon past trends or activities should not be taken as a representation that such trends or activities will continue in the future. The Company does not undertake any obligation to update or revise any forward-looking statements, whether as a result of new information, future events or otherwise.

The market and industry data and forecasts included in this Presentation were obtained from internal surveys, estimates, experts and studies, where appropriate as well as external market research, publicly available information and industry publications. The Company, it affiliates, directors, officers, advisors and employees have not independently verified the accuracy of any such market and industry data and forecasts and make no representations or warranties in relation thereto. Such data and forecasts are included herein for information purposes only. Accordingly, undue reliance should not be placed on any of the industry or market data contained in this Presentation.

NEITHER THIS DOCUMENT NOR ANY OF THE INFORMATION CONTAINED HEREIN CONSTITUTES AN OFFER OF PURCHASE, SALE OR EXCHANGE, NOR A REQUEST FOR AN OFFER OF PURCHASE, SALE OR EXCHANGE OF SECURITIES, OR ANY ADVICE OR RECOMMENDATION WITH RESPECT TO SUCH SECURITIES.



01	Highlights
02	Covid-19 – First impacts & Colonial's response
03	Market Update
04	Operational performance
05	Financial performance
06	Prime Positioning enhances Resilience
07	Conclusion

PRESENTING MANAGEMENT TEAM




Pere Viñolas
Chief Executive Officer



Carmina Ganyet
Corporate Managing Director



Carlos Krohmer
Chief Corporate Development Officer



A good start into the year 2020 pre-covid

01 Highlights

A good start into the year 2020 pre-covid





COVID19 - COLONIAL'S REPSONSE & IMPACTS

- > Employees and Clients safety in management focus
- > All office buildings fully operational and available
- > April cash recollection with no relevant default
- > Client negotiations ongoing: P/L impact currently below 2% of 2020 GRI
- > Potential max P/L impact of 6% on 2020 GRI
- > Project Pipeline Capex postponed, €75 pending for 2020
- > Liquidity at focus: more than 2 €bn including recent new syndicated loan
- > LTV at 36% with ratings of BBB+ and Baa2 confirmed in mid April 20

STRONG PRE-COVID FIRST QUARTER RESULTS

- > Gross Rental Income of €86m, +6% like-for-like
- > Recurring earnings of €36m, +10% YoY
- > Recurring EPS of €7.2cts. per share, +10%
- > Group Net Profit of €32m, +39%

SOLID FUNDAMENTALS - RESILIENT PRIME POSITIONING

- > Occupancy of 98%
- > Letting activity ongoing with good terms
- > Positive Release Spreads and Rental Growth
- > Project Pipeline with 25% pre-lets & ongoing negotiations
- > Disposal of non-core asset €8.4m with +22% premium on 12/19 GAV

DIVIDEND PROPOSAL TO AGM

01 Highlights



A good start into the year 2020 – A strengthened position to navigate the crisis

- > Solid top line & bottom line growth
- > GRI Like for Like at +6%
- > EPRA Vacancy at 2%, rents signed at high levels

Profit & Loss - €m	03/20	YoY Var
Net Profit	€32m	+39%
Recurring Net Profit	€36m	+10%
Recurring EPS	7.2 €Cts/share	+10%

Solid Fundamentals	03/20
EPRA Vacancy	2%
Volume of sq m signed	13,539
Maturity ⁴ signed in Spain	6 years
Maturity ⁴ signed in France	9 years

Outstanding GRI like for like	03/20	YoY Var
Group like-for-like ³	€86m	+6%
Madrid like-for-like ³		+14%
Barcelona like-for-like ³		+10%
Paris like-for-like ³		+2%

Capturing Rental Price Increases	
Double-digit release Spread ¹	+21%
Barcelona	+50%
Madrid	+15%
Paris	na
Strong rental growth ²	+6%
Barcelona	+7%
Madrid	+5%
Paris	+7%

⁽¹⁾ Rental prices signed vs previous rents

Rental prices signed vs ERV 12/19

³⁾ EPRA like-for-like variance base on EPRA BPR methodology

⁽⁴⁾ Maturity until expiry of the contract



A UNIQUE PRIME PORTFOLIO **DIVERSIFIED AAA CLIENT PORTFOLIO** STRONG BALANCE SHEET TRACK RECORD Tenants with high loyalty Investment Grade Rating confirmed 04/20 Flight to quality through disposals Strong presence in CBD STANDARD Rating >10 years CBD 57% &POOR'S 76% BBB+ €1.4bn Stable Outlook Non-core asset < 5 years Loyalty 13% 86% > 5 years **Divestments** Moody's Rating 2017-2020 Baa2 Stable Outlook 5 - 10 Years 29% High Office occupancy 03/20 Defensive maturity profile 12/19 Strong financial ratios Solid management of previous crisis LTV 36% 98% Group Expiry 6.1 years Madrid 98% Successful Liquidity¹ Barcelona 98% €2,100m Re IPO **Paris** 98% First Exit 2008-2014 4.2 years **Debt Coverage** 4x 20/21



Limited Covid-19 impact YTD



- > Coronavirus epidemic significantly affecting our domestic and global markets
- > Colonial ready to deal and manage the situation
- > Proactive management in key areas of the company

Planned and considered measures for COVID-19

- > The Coronavirus epidemic is significantly affecting our domestic and global markets
- > Its impact on Colonial's real estate activity as well as in the economy in general terms continues to be uncertain and difficult to predict
- > However, Colonial's portfolio and its current liquidity and solvency position allows the Colonial Group to responsibly deal and manage the situation
- > The company is handling the situation proactively and has executed serval actions in the following areas:
 - I. Employees
 - II. Clients and Assets
 - III. Project pipeline & Acquisitions
 - IV. Financial Structure



Responsible commitment during the COVID-19 outbreak

- > Constant coordination and communication with employees, suppliers and clients
- > Successful implementation of a preventive, containment and crisis stages in all our assets

Our employees	> Flexible working hours and working remotely > Preserve health of employees and facilitating operations and activity
Our clients	> To date very limited spread of Coronavirus among our clients > Communication of Colonial protocol to guarantee a safe environment > Constant coordination in case of a potential risk is detected
Our buildings	> Limited exposure to most affected sector (retail) > All our assets have been operating since the beginning of the outbreak > Implementation of Covid19 Protocol in full portfolio > Preventive and corrective measures executed
Utopicus	> Establishment of action and prevention measures for all coworking centers > Access to coworking centers only through access card > Enlarged offer of virtual events & additional digital services and contents



Proactive management of the crisis in key areas of the company

- > Management of Project Pipeline, postponing part of the Capex
- > Colonial's financial profile remains strong with more than €2Bn¹ of liquidity and LTV at 36%

Our project pipeline and acquisitions

- > Impact on developments although works have continued
- > Certain delays are expected, however no relevant penalties are foreseen
- > Delay of capex program in €60m, in particular in Mendez-Alvaro in Madrid
- > Revisited Investment criteria and policies according to a **more prudent** context

Financial Structure

- > Colonial's financial profile has been strengthened
- > After €1.4Bn of disposals LTV and "Covenant LTV2" stands at very healthy levels of 36% and 32%
- > Liquidity has been increased in €200m to 2.1€Bn
- > Long-term financing profile with 77% of debt maturing beyond 2023
- > Credit Agencies S&P and Moody's have confirmed its credit ratings at BBB+ and Baa2

Financial Impacts

- > Our activities and profile of our assets remain particularly resilient
- > Most of our tenants are large multinationals with 80% of our top tenants being investment grade
- > Negotiating **deferrals** or allowances for the payment of rents for SMEs and certain tenants



- > In April 2020 most of the rental invoices have been collected
- > Negotiations with clients ongoing
- > P/L impact currently below 2% of 2020 GRI (estimated max impact of 6% on 2020 GRI)

IMPACTS ESTIMATE AS OF MAY 13, 2020

In April 2020 most of the rental invoices have been collected

- > In Spain 2€m of rents have not been collected. Thereof 0.6€m correspond to discounts and the rest mainly agreed deferrals
- > France with 100% rent collection on offices, on other uses mainly agreeing deferrals with tenants
- > Defaults YTD represent only 100.000€ less than 1% of Gross Rental Income
- > Evolution in coming months subject to evolution of the crisis

Negotiations with clients ongoing

- > P/L impact currently below 2% of 2020 GRI
- > Potential max P/L impact of 6% on 2020 GRI



Scarcity in Prime Product





Colonial

CBD Rental Market

- > In the three markets, 1Q 2020 rental prices continued in line with prior quarter
- > CBD rental transactions decreased due to the scarcity of grade A product and the beginning of COVID-19 crisis

Q1 2020 OFFICE MARKETS - MAIN KPIS LATEST CBD RENTAL TRANSACTIONS # transactions Vacancy CBD Take - up 31 468 Diagonal 640 Prime CBD €/sqm/month sqm BARCELONA 30,000 Colonial 28 2.3% 1.245 sq m Diagonal 609 Prime CBD €/sqm/month sqm 24 960 **Torre Marenostrum** CBD - 22@ > Prime office scarcity has limited the take-up in 1Q 2020 €/sqm/month sqm 35 1,910 Recoletos 37-41 Prime CBD Take - up # transactions Vacancy CBD €/sqm/month sqm MADRID 330 Torre Picasso Prime CBD 100,000 €/sqm/month sqm 4.3% 103 sq m 34.5 734 Velázquez 34 Prime CBD €/sqm/month sqm >850 1,270 Washington Plaza **CBD** €/sqm/year sqm **Vacancy CBD** Take - up # transactions 880 6,000 CBD 16 Matignon **PARIS** €/sqm/year sqm 340,000 1.6% >100 sq m 870 7,500 CBD Quai 8 €/sqm/year sqm 840 16,100 38 Kléber **CBD** €/sqm/year

Colonial

Investment Markets

- > Office transactions in Spain amounted a volume of €875m, increasing a +6% YoY
- > Paris transaction volume amounted €4.5bn, increasing a + 114% YoY


Q1 2020 INVESTMENTS TRANSACTIONS LATEST INVESTMENT TRANSACTIONS 17,400 Turnkey CBD - 22@ €100m Sancho de Avila 1 **Prime Yield** Inv. Volume project sqm BARCELONA (Turnkey project) 3.50% 3.50% 8,300 €172m €56m Sancho de Avila 65 CBD - 22@ €6,746/sqm sqm +56% YoY 8,500 Almogàvers 185 CBD - 22@ €49m €5,764/sqm sqm Fernando 3,798 €42m €11,058/sqm CBD El Santo 20 Inv. Volume Prime Yield sqm 4,000 Edificio Axis Prime CBD €100m €25,000/sqm sqm (inc. retail areas) MADRID 3.25% 3.25% €618m -11% YoY 60,250 **Periphery** €190m Edificio Helios €3,153/sqm sqm (inc. retail areas) 12/19 03/20 44,000 Castellana Norte **Periphery** €127m €2,900/sqm sqm (inc. retail areas) Issy les Moulineaux -33.000 3.6% €422m Aquarel Inv. Volume **Periphery** Yield sqm Prime Yield **PARIS** 2.75% 2.75% 2.7% 35,800 9 Bergère €604m Paris 9eme €4.5bn Yield sqm +114% YoY 2.6% 10,000 50 Anjou Paris 8eme €226m Yield sqm 12/19

¹ Transaction announced in 2019, agreement signed in March 2020



Prime CBD offices with solid operations





⁽¹⁾ Annualized figures of signed contracts

Rental prices signed vs ERV 12/19

⁽³⁾ Maturity until expiry of the contract

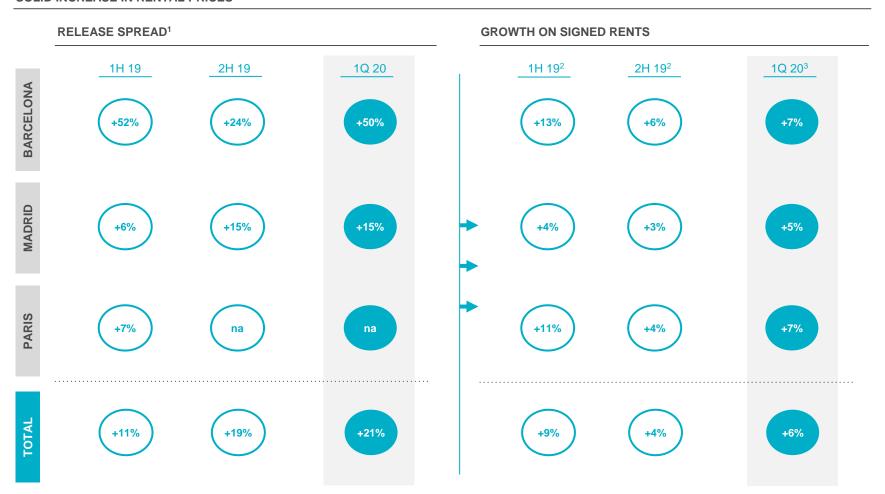
⁽⁴⁾ Financial vacancy calculated according to EPRA methodology

Operational performanceSolid delivery on lettings in Q1 2020

Colonial

- > 1Q 2020 with strong price increases in every segment
- > Solid rental growth vs 12/19 ERV
- > High release spreads

SOLID INCREASE IN RENTAL PRICES



- (1) Signed rents vs previous contracts (renewals)
- 2) Signed rents vs 12/18 ERV (new lettings & renewals)
- 3) Signed rents vs 12/19 ERV (new lettings & renewals)



GROWTH ON SIGNED RENTS¹

Diagonal 609



Francisco Silvela 42



Torre Marenostrum



Sant Cugat



Diagonal 409



112 Wagram



RELEASE SPREAD²

Diagonal 682



Francisco Silvela 42



Diagonal 609



Sant Cugat



Francisca Delgado 11



Recoletos 37











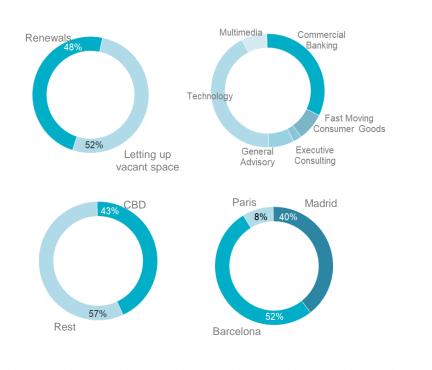
Operational performanceSolid delivery on lettings in Q1 2020

Colonial

- > Clients signing solid maturities with long term commitment
- > Strong diversification across sectors good quality mix
- > Balanced mix of renewals & new letting ups

LETTING ACTIVITY 1Q 2020 Madrid & Paris Group Barcelona GRI Secured¹ €3.3m €0.9m €4.1m Maturity² 9 years 6 years 6 years First Exit 3 years 5 years 3 years

SOLID MIX IN LETTING ACTIVITY











⁾ Annualized figures of signed contracts

⁽²⁾ Expiry date

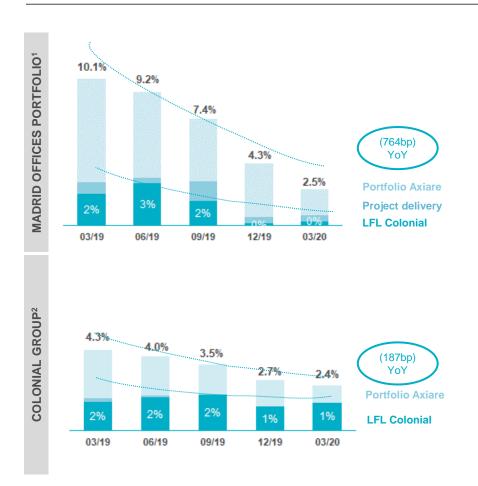
04 Operational performance




Strong YoY letting-up in Madrid reaching levels around 2% in every city

- > More than 700 bp Madrid vacancy reduction YoY
- > Group vacancy from 4.3% down to 2.4%
- > High quality available space

EPRA VACANCY





Ribera de Loira. 28

Castellana, 163

- 1) EPRA Vacancy office portfolio
- (2) EPRA Vacancy including all uses

04 Operational performance



Vacancy at very healthy levels in every segment

- > Group vacancy at a healthy 2.4%, with Office Portfolio at 2.1%
- > Barcelona vacancy at 2.2% and Paris vacancy at 1.8%
- > Madrid vacancy at 2.5%

EPRA VACANCY



- (1) EPRA Vacancy office portfolio
- 2) EPRA Vacancy including all uses



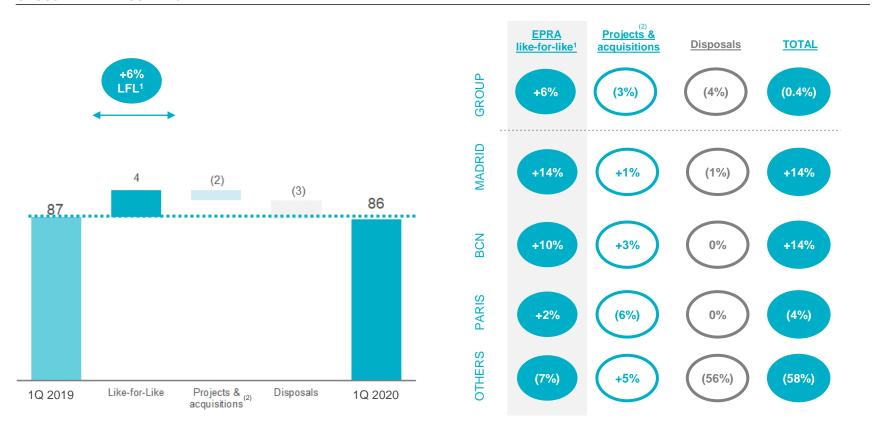
A good start into the year 2020 with solid financials

Colonial

Top line growth in Q1 2020

- > Group GRI with +6% like for like growth
- > Madrid & Barcelona with double digit LFL
- > Paris LFL of +2%

GROSS RENTAL INCOME - €M



⁽¹⁾ Like-for-like calculated following EPRA BPR recommendations

⁽²⁾ Includes refurbishments

Like-for-like rental growth at +6%

T Colonial

- > Like-for-like growth double digit in Spain
- > Madrid growth driven by a combination of price and volume
- > Barcelona with strongest price effect

GROSS RENTAL INCOME - €M

GRI LIKE-FOR-LIKE OF +6%

- Madrid with +14% like-for-like Important rental price increases combined with solid letting up of vacant spaces
- > Barcelona with +10% like-for-like Rental price increases combined with letting up of vacant spaces
- > Paris with +2% like-for-like

 Rental price increases the main driver

STRONG EPRA LIKE-FOR-LIKE GROWTH



05 Financial performanceNRI like for like growth at +7%



- > Net Rental Income like-for-like increase at +7%
- > Madrid with outstanding +21% like-for-like in Net Rental Income
- > Like-for-like growth in 1Q20 accelerating by 480 pp YoY

LIKE-FOR-LIKE VARIANCE1 - NRI

LFL IN NET RENTAL INCOME FURTHER STRENGTHENED NRI LFL GROWTH ACCELERATING **GRI NRI** +480 7% BCN +14% 2% MADRID +21% 1Q 2019 1Q 2020 LFL LFL **PARIS** +1%

¹ Like-for-like variance calculation based on EPRA best practice methodology GRI= Gross Rental Income NRI= Net Rental Income

Disposal of secondary assets

Colonial

Disposal of secondary assets post COVID-19 outbreak:

- > Disposal of Hotel Mojácar with +22% premium on GAV
- > Disposal of a residential unit in Madrid with +23% premium on GAV

HOTEL MOJACAR (SOUTH SPAIN)



- > Disposal of the last Hotel in Colonial Portfolio
- > Secondary asset located in South Spain
- > Closing date: 21/03 post COVID-19 outbreak



Price of 8.4€m

+22% Premium on GAV

APPARTMENT O'DONELL (MADRID)

- > Disposal of a residential unit in Madrid
- > Asset of 311 sqm of surface
- > Closing date: 4/20 post COVID-19 outbreak





- +23% premium
- Non-core disposal
- Sold in April



A good start into the year 2020 with solid financial results

- > Net profit of €32m, +39%
- > Double digit recurring EPS growth
- > Non-Core Disposals enhancing the quality of returns

STRONG EPS GROWTH **RECURRING EARNINGS - VARIANCE ANALYSIS RECURRING EPS** Cts€/share Offloading Secondary Hotel Centro Norte 7,2 Assets 6,5 1Q 19 1Q 20 **RECURRING RESULT** +€3m €m 33 +10% +10% 1Q 19 1Q 20 **GROUP NET RESULT** €m 1Q 2019 **EBITDA** Financial Minorities 1Q 2020 1Q 2020 Disposal & Income pre disposals Cost non core 23 disposals Taxes assets 6.5 cts€ cts€ 1Q 19 1Q 20 EPS¹



A good start into the year 2020 with a strong credit profile

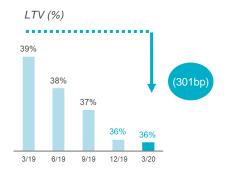
- > A stronger Balance Sheet with LTV reduction to 36%
- > Confirmation of investment grade rating by credit agencies
- > Access to liquidity adding €200m to the €1.900m of cash and credit lines available

I. A STRONGER BALANCE SHEET

II. WITH RATING CONFIRMED

III. ACCESS TO LIQUIDITY

- > A stronger Balance Sheet
 - ✓ Loan to Value at 36%
 - √ 301 pb decrease in 12 months



Debt highlights	
Debt Maturity	4.5 years
Maturities covered until	2023
Coverage Ratio 20/21	4x

- > Credit Rating confirmed
 - √ S&P maintains rating at BBB+
 - √ Moody's maintains rating at Baa2



Financial Policy

Investment Grade Rating

LTV range 36-40%

ICR > 2.5x

- > Access to liquidity
 - ✓ €200m of new ESG credit syndicate
 - ✓ Top tier international banks









Liquidity ²	
Cash	€535m
Undrawn balances ²	€1,565m
Total	€2,100m



A diversified Core CBD Portfolio with a strong balance sheet



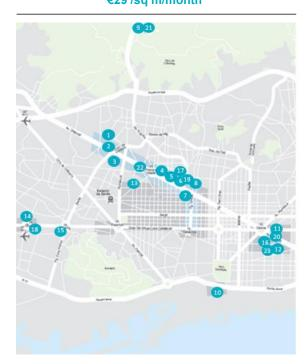
RESILIENCE THROUGH PRIME POSITIONING

- 1 A super Core CBD Portfolio
- 2 AAA Clients with strong solvency
- 3 A defensive Project Pipeline
- 4 A strong balance sheet
- 5 Flight to quality through active asset management

- 1 A Super Core CBD Portfolio
- > Colonial as largest office owner in the City Center of Madrid, Barcelona and Paris
- > Strong market share in CBD
- > Prime positioning enhances resilience

BARCELONA

Colonial Portfolio - max rent signed €29 /sq m/month













MADRID

Colonial Portfolio - max rent signed

€36 /sq m/month





ALLEN & OVERY







PARIS

Colonial Portfolio - max rent signed

€907 /sq m/year



















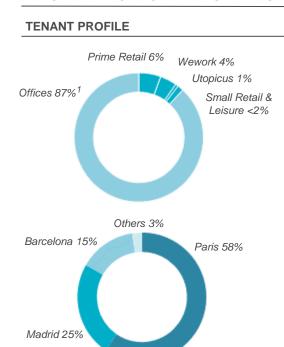


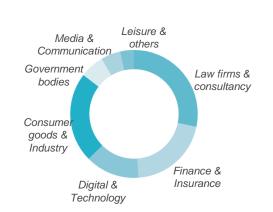






A HIGHLY DEFESIVE CLIENT BASE WITH STRONG SOLVENCY PROFILE





DEFENSIVE MATURITY As of 12/2019 Expiry 6.1 years First Exit 4.2 years



AAA TENANTS









McKinsey&Company







































ZOOM ON PRIME RETAIL EXPOSURE

Dau Retail



92 Champs Elysees



¹ Office buildings including 6% of Prime Retail in the ground floor of the office buildings

06 Prime Positioning enhances Resilience

2 AAA Clients with strong solvency

Colonial

- > Reversion as solid cash flow "buffer"
- > Contract Portfolio under-rented
- > Delivery of high release spreads YTD

REVERSION AS SOLID "BUFFER"

REVERSION IN PRIME PREMISES

ENHANCED THROUGH RENOVATION PROGRAM

Strong delivery YTD

Release Spread captured1 1Q 2020

Price Potential Reversion 12/20192











BARCELONA















MADRID













PARIS













¹⁾ New rents signed vs previous

²⁾ Market rents vs current passing rents as of 12/19 without including future rental growth 3) Contract signed in Q1 2020



2 AAA Clients with strong solvency

CONTRACT PORTFOLIO 2020 MATURITIES – DELIVERY YTD ON TRACK

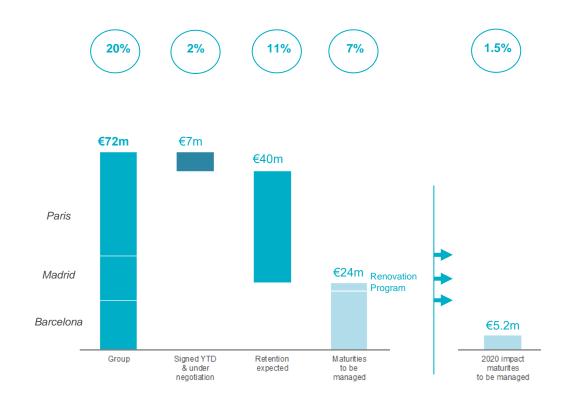
2020 MATURITIES - HIGH LOAYLTY CLIENTS

2020 clients with 7 years of loyalty, half of them Paris



2020 MATURITIES MANAGEMENT ON TRACK

% on annualized 12/19 Group GRI1

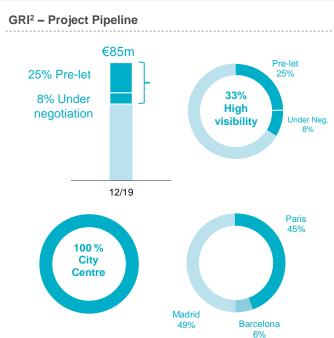


¹⁾ Topped Up GRI as of 12/19



- 3 A defensive project pipeline
- > 100% City Centre Exposure
- > Significant Pre-let level with AAA tenants
- > High development margin buffer

Pro	ject	City	% Group	Delivery	GLA (sqm)	Total Cost €m ¹	Yield on Cost
1	Castellana, 163	Madrid CBD	100%	Delivered P	37% re-let 10,910	52	7.5%
2	Diagonal 525	Barcelona CBD	100%	1H 21	00% re-let 5,710	39	5.1%
3	Miguel Angel 23	Madrid CBD	100%	2H 21	8,036	66	5.9%
4	83 Marceau	Paris CBD	82%	2H 21	9,600	151	5.2%
5	Velazquez Padilla 17	Madrid CBD	100%	2H 21	17,239	113	7.7%
6	Biome	Paris City Center	82%	2H 21	24,500	283	5.0%
7	Plaza Europa 34	Barcelona	50%	2H 22	14,306	42	7.0%
8	Mendez Alvaro Campus	Madrid CBD South	100%	2H 23	89,871	300	7.9%
9	Sagasta 27	Madrid CBD	100%	2H 23	4,481	23	7.0%
10	Louvré SaintHonoré Prime Commercial	Paris CBD	82%		00% re-let 16,000	208	7.7%
TOTAL OFFICE PIPELINE 200,653 1,277					6.6%		



¹ Total Cost Finished Product = Acquisition Cost/ Asset Value pre Project + future Capex











- 3 A defensive project pipeline
- > No project deliveries in 2020
- > The capex program has been delayed with €75m pending for the rest of 2020
- > Additional Pre-letting conversations ongoing

Pro	ject	City	Delivery			
1	Castellana, 163	Madrid CBD	Delivered			
2	Diagonal 525	Barcelona CBD	1H 21			
3	Miguel Angel 23	Madrid CBD	2H 21			
4	83 Marceau	Paris CBD	2H 21			
5	Velazquez Padilla 17	Madrid CBD	2H 21			
6	Biome	Paris City Center	2H 21			
7	Plaza Europa 34	Barcelona	2H 22			
8	Mendez Alvaro Campus	Madrid CBD South	2H 23			
9	Sagasta 27	Madrid CBD	2H 23			
10	Louvré SaintHonoré	Paris CBD	2023			
TO	TOTAL OFFICE PIPELINE					

Project Pipeline – A defensive approach

- > No project deliveries in 2020
- > The capex program has been delayed
 - In particular in Mendez-Alvaro
 - €75m pending for 2020
 - No penalties or liabilities attached foreseen
- > Additional Pre-letting conversations ongoing

Solid Project Capex Coverage













- 4 A strong balance sheet
- > €2.1bn¹ of liquidity as of 4/2020, covering more than 4x⁽²⁾ debt maturities in 20/21
- > Covenant LTV and ICR well above required levels
- > Colonial is one of the few European real estate companies that has maintain its rating post COVID-19

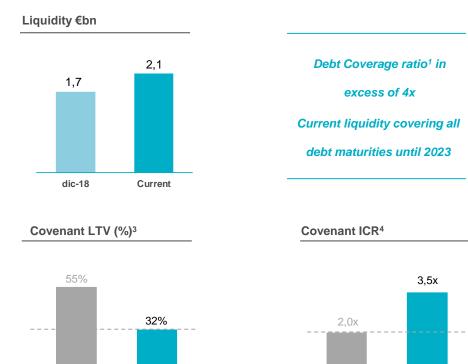
MAIN DEBT KPIs

€0.5bn Cash €1.6bn Undrawn Balances Liquidity €2.1bn Debt Coverage 20/211 4.2x **Debt Maturity** 4,5 years Non-Mortgage debt 94% Cost of debt 1.66% Rating confirmed post COVID-19 crisis BBB+ STANDARD stable &POOR'S Baa2 Moody's stable

A STRONG BALANCE SHEET

Covenant

mar-20



Covenant

mar-20

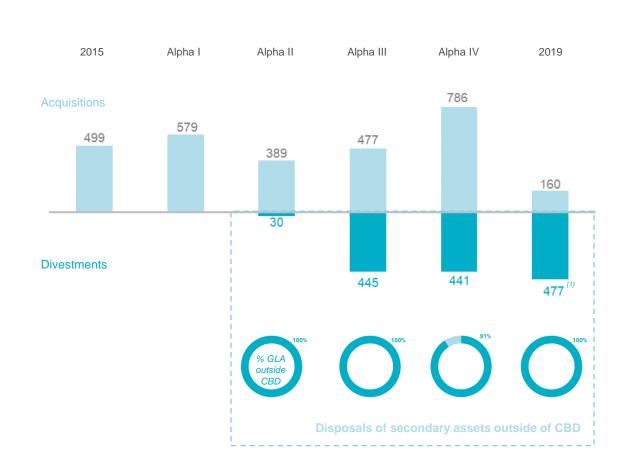
- (1) Debt coverage ratio of debt maturing in 20/21 considering liquidity net of ECP program
- (2) Liquidity (available credit lines and cash) of €1,900m at 3/20 + €200m in a syndicate loan formalized in April
- 3) LTV according to covenant definition = Group Net Debt / (GAV Spain + Subsidiaries x Ownership % x NAV + Treasury shares x NNNAV)
- 1) ICR according to covenant definition = (Ebitda Spain + Dividend SFL + Maintenance capex) / Interests paid

06 Prime Positioning enhances Resilience



- 5 Flight to quality through active asset management
 - > Ongoing flight to quality through disciplined capital allocation
 - > Disposal of non-core asset for €1.4bn
- > Increasing the prime exposure and defensive profile of our portfolio

INVESTMENTS & DIPOSALS SINCE 2015 - €m



Disposal on March 23 2020



Hotel Mojacar disposal

Price of €8.4m

+22% vs. 12/19 GAV





COVID19 - COLONIAL'S REPSONSE & IMPACTS

- > Employees and Clients safety in management focus
- > All office buildings fully operational and available
- > April cash recollection with no relevant default
- > Client negotiations ongoing: P/L impact currently below 2% of 2020 GRI
- > Potential max P/L impact of 6% on 2020 GRI
- > Project Pipeline Capex postponed, €75 pending for 2020
- > Liquidity at focus: more than 2 €bn including recent new syndicated loan
- > LTV at 36% with ratings of BBB+ and Baa2 confirmed in mid April 20

STRONG PRE-COVID FIRST QUARTER RESULTS

- > Gross Rental Income of €86m, +6% like-for-like
- > Recurring earnings of €36m, +10% YoY
- > Recurring EPS of €7.2cts. per share, +10%
- > Group Net Profit of €32m, +39%

SOLID FUNDAMENTALS - RESILIENT PRIME POSITIONING

- > Occupancy of 98%,
- > Letting activity ongoing with good terms
- > Positive Release Spreads and Rental Growth
- > Project Pipeline with 25% pre-lets & ongoing negotiations
- > Disposal of non-core asset €8.4m with +22% premium on 12/19 GAV

DIVIDEND PROPOSAL TO AGM



APPENDICES

A solid capital structure

Colonial

Large Headroom on All debt Covenants

- > Bonds issued in Spain require Unsecured debt < Unencumbered assets
- > Covenants of Credit lines require LTV to be below 55% and ICR above 2.0x

	AMOUNT	COVENTANT	REQUIRED LEVEL	12/19 LEVEL
Bonds	€2,600m	Unsecured debt	Unsecured debt < Unencumbered assets	Unsecured debt: €4.6m Unencumbered assets: €11.3m
	€675m (undrawn)	LTV ¹	< 55%	32%
		ICR	> 2x	3.5x
Credit Risk Facilites		Secured debt Ratio	15% - 25%	1.5%
		Consolidated Assets	>€4.5Bn	€12.5Bn

APPENDICES

Solid Q1 2020 results pre-covid

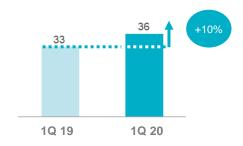
Colonial

- > Net profit of €32m, +39%
- > Double digit recurring EPS growth
- > Non-Core Disposals enhancing the quality of returns

STRONG EPS GROWTH

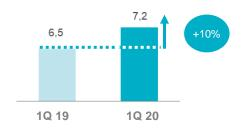
RECURRING RESULT

€m



RECURRING EPS

Cts€/share



PROFIT & LOSS ACCOUNT

Results analysis - €m	1Q 2020	1Q 2019	Var.
Gross Rents	8	6 87	+6% LFL
Recurring EBITDA	6	9 69	
Recurring financial result	(22	(23)	
Income tax expense & others - recurring	(2	(4)	
Minority interests - recurring	(9	(9)	
Recurring Earnings	3	6 33	+ 10%
Asset revaluation & Capital Gains		1 3	
Non-recurring financial result & MTM	(0	(5)	
Income tax & others - non-recurring	(5	(9)	
Minority interests - non-recurring		0 1	
Profit attributable to the Group	3	2 23	+ 39%
Recurring Earnings - €m	30	6 33	+10%
Nosh (mm)	50	8 508	-
EPS recurring - Cts€/share	7.2	6.5	+10%



LETTING PERFORMANCE

MADRID BARCELONA PARIS 7,024 sq m let 5,374 sq m let 1,141 sq m let **35** E/sqm/month > Max. rent signed **28** /sgm/month > Max. rent signed > Max. rent signed **795** €/sqm/yea > ERV growth1 > ERV growth1 > ERV growth1 +7% +7% +5% Release spread² > Release spread² > Release spread² +50% +15% na **New Lettings New Lettings** Renewals







⁽¹⁾ Signed rents vs 12/19 ERV (new lettings & renewals)

⁽²⁾ Signed rents vs previous contracts (renewals)

Colonial

- Vacancy profile
- > Strong vacancy reduction YoY
- > Colonial with healthy vacancy levels in every city
- > Colonial well positioned vs market average

EPRA VACANCY(1)

4.3% 4.0% 3.5% (187bp) 2.7% 2.4% YoY **Portfolio Axiare** 2% 2% **LFL Colonial** 03/19 06/19 12/19 03/20 09/19



COLONIAL GROUP1

Diagonal 682



Francisca Delgado 11



Travessera 47-49



Ribera de Loira 28

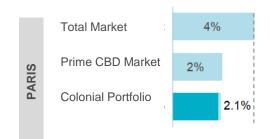


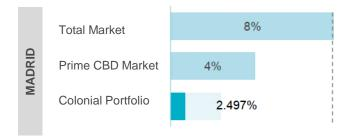
Castellana 163

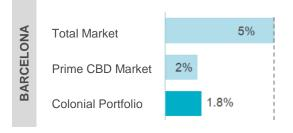


Le Vaisseau

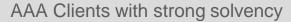
VACANCY (2) COLONIAL2 VS. MARKET







- (1) EPRA Vacancy including all uses
- (2) EPRA Vacancy office portfolio



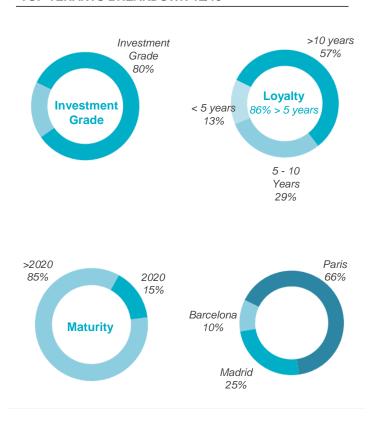


AAA TOP TENANTS WITH STRONG SOLVENCY

TOP TENANTS 12/19

Tenant	City	Sector	% total income	Maturity (years)	Loyalty (years)	Credit Rating
1 FONDATION CARTIER	Paris	Fondation	4%	20.0	-	Strong
2 GRDF	Paris	Industry	3%	5.0	155	AA
3 NATIXIS IMMO EXPLOITATION	Paris	Finance	3%	1.0	16	A+
4 LA MONDIALE	Paris	Finance	3%	0.0	12	A-
5 INTERNATIONAL BUSINES MACHINES	Madrid	Information Technology	3%	4.0	8	A+
6 EXANE	Paris	Finance	2%	5.3	4	AAA
7 H&M	Paris	Fashion	2%	2.2	10	
8 ZARA FRANCE	Paris	Fashion	2%	1.6	10	AA+
9 FRESHFIELDS BRUCKHAUS DERINGER	Paris	Law firm	2%	0.9	16	Strong
10 GRUPO CAIXA	Barcelona / Madrid	Financial	2%	1.2	8	BBB+
11 PROPARCO	Paris	Finance	2%	4.3	5	AA
12 FACEBOOK FRANCE	Paris	Digital	2%	3.9	4	AAA
13 CUATRECASAS GONÇALVES PEREIRA	Madrid	Law firm	1%	1.0	8	Strong
14 KLEPIERRE	Paris	Real estate	1%	3.7	6	AA
15 TV5 MONDE	Paris	Media	1%	7.0	5	
16 M&L L'OCCITANE	Paris	Other	1%	3.6	2	
17 GRUPO COMUNIDAD DE MADRID	Madrid	Government Bodies	1%	2.0	15	AA
18 NATURGY ENERGY GROUP	Barcelona	Consumer Goods & Industry	1%	0.9	14	BBB
19 WERKHAUS	Barcelona / Madrid	Retail	1%	8.1	15	
20 GRUPO SCHIBSTED	Barcelona	Promotion services	1%	3.9	17	
21 IBERIA, LINEAS AEREAS DE ESPAÑA	Madrid	Consumer Goods & Industry	1%	2.8	7	BBB-
22 SELLBYTEL GROUP	Barcelona	Telecoms	1%	1.3	5	BBB-
23 LOTERIAS Y APUESTAS DEL ESTADO	Madrid	Government Bodies	1%	0.7	2	AA
24 INGENIERIA Y ECON.TRANSPORTE	Madrid	Engineering	1%	1.9	6	
25 T-SYSTEMS ITC IBERIA	Barcelona	Consulting	1%	3.0	16	BBB+
26 AJUNTAMENT DE BARCELONA	Barcelona	Government Bodies	1%	1.0	13	А
Main Tenants			44%	4.5	19	

TOP TENANTS BREAKDOWN 12/19



Colonial

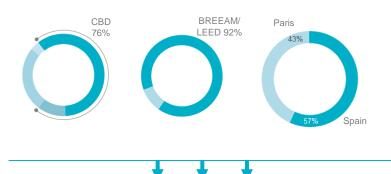
A solid capital structure

- > An unparalleled high-quality collateral diversified in three cities
- > A solid financial structure with competitive financing costs
- > A strong credit profile

FIRST CLASS COLATERAL

More than €12bn of high quality assets

- 1. Strong CBD exposure with prime product
- 2. Highest sustainability standards
- 3. Adequate diversification



Strong credit profile with solid investment grade rating

Rating Standard & Poor's

BBB+ Stable Outlook

Moody's

Rating Moody's Baa2 Stable Outlook

A SOLID FINANCIAL STRUCTURE

Capital Structure	31/12/2019	31/03/2020
Net Debt	€4,609m	€4,582m
Group LTV	36%	36%
Liquidity	€2,082m	€1,900m
Liquidity Proforma (1)		€2,100m ¹
Maturity Spain	5.6 years	5.1 years
Maturity Group	4.9 years	4.5 years
Cost of Debt Group (1) Cash and undrawn balances (available	1.63% le credit lines and cash) of €1,900m at 3	1.66% 3/20 + €200m in a

(¹) Cash and undrawn balances (available credit lines and cash) of €1,900m at 3/20 + €200m in a syndicate loan finalized as at 4/20







- > Utopicus with consolidated leadership in Spain
- > Strong brand recognition with well positioning in key locations
- > Quick expansion with 13 centers and c.40,000 sqm under operation

CONSOLIDATION OF A COWORKING PLATFORM IN SPAIN



NEW CENTERS IN Q120

Castellana 163 - Madrid

- > Prime location in the CBD of Madrid
- > 3,600 sqm of flexible space within a Colonial building
- New Hybrid product: combination of traditional and flexible offices








Flexibility Services Entrepreneurship

Training Community

Colonial





www.inmocolonial.com

© Colonial